




cyclovac.com

# Let us make your life easier!

Cyclovac central vacuum systems adapt to your needs and lifestyle. For your daily cleaning, things become incredibly quick and simple. Clean everything, from the basement to the attic, using our high performance vacuum units with our practical and easy to use attachments.





# Revolutionize your cleaning efficiency with the Retraflex<sup>®</sup>.

What's handier than **a hose** that automatically stores itself?



The **automatic dustpan** is a must for the kitchen.



The **vacuum inlets** are strategically placed.



The **WallyFlex**: the ideal tool for a quick clean.

# How does a central vacuum system work?

A stationary central vacuum unit installed in a secluded location (basement, garage, etc.).

Inlets from which you have access to your vacuum hose, that are connected to the vacuum unit by a piping system hidden within walls!

Pull out the hose length you need and you're ready to clean! It will then retract itself inside the walls with the simple suction strength of your central vacuum.

**Easy installation** in new buildings, as well as in existing homes!

# Retrafle

# **Quick and simple** cleaning

This retractable hose system is a must for the optimal use of your central vacuum.

Retraflex<sup>®</sup>, patent pending. Not available in USA.

# Never again will you need to store your hose in a closet and to carry it from one inlet to another!



> Pull out the length of hose you need at the moment.

- >Pull the black handle to lock the hose and start the system automatically.
- > To stop the vacuum, simply **pull on the red switch** to turn off the unit. Simply push the switch to restart.

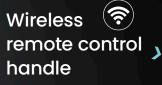


- > Push the handle to unlock the hose.
- > Put your hand over the opening at the end of the hose to allow the hose to retract.



CYCLOVAC

> CIOSE the door to stop the system.



The wireless control handle allows you to start and stop the system from where you are.



# Why choose Cyclovac?

#### -Quiet

Acoustic foam and rubber components soundproof the unit.

#### Carbon dust filter<sup>1</sup>

Captures the fine black carbon dust produced by the unit's motor(s).

# Efficient

Durable and efficient motor with conical base to maximize air volume.

#### Sturdy

Premium quality steel protected by thermohardening paint.

### Non-allergenic


Filters are either HEPA type (efficiency of 99.5% at 0.3µm) or provided with an antimicrobial treatment that prevents growth and proliferation of mold and bacteria which can cause allergies and some respiratory disorders.

#### Powerful

The suction strength is maximal and constant, no matter the type of filtration chosen.

<sup>1</sup>Patented

YCLOVAC





#### **High Efficiency Series**



## Electrostatic filter bag

#### Efficient

The HEPA type tambourine filter protects the motor of your unit.

#### Powerful

Constant power despite of the volume of dust and debris inside the bag.

## Hygienic

Nothing to handle; simply remove the bag and discard it! This series is recommended for people with dust allergies.

### Hybrid Series



# Hybrid filtration

#### Convenient

Your vacuum unit can be used with or without a bag, at any time! The choice is yours!

#### Versatile

- > Used with a bag: the dust and debris vacuumed is trapped inside the bag.
- > Used without a bag: filtration is ensured by a self-cleaning filter that captures microscopic particles.

#### Effective

With or without a bag, you get a constant maximum power despite of the volume of dust and debris vacuumed.

# These little extras that will help you daily

With our numerous high quality attachments, clean everything thoroughly, from floor to ceiling! There is an attachment for every need.





# **Premium Quality Hoses**



Ergonomic 360-degree swivel handle with soft touch grip. Air flow control [A] to manually increase or decrease air flow. Integrated switch [B] to start and turn off the unit.

# There is an attachment for every need.



# Meet Wally, Your New Butler

Discrete and very handy, the WallyFlex auxiliary hose is an essential tool to quickly clean the dryer lint filter or efficiently remove hair around the bathroom sink. Stretchable up to 7 m, it will even allow you to vacuum debris in the car, the garage and more! See Wally in action at wallyflex.com





Inlets for every décor

## Deco Vac Vacuum Inlet:

Elegant, affordable and guaranteed for life, the Deco Vac superior quality inlet perfectly harmonizes with your decor. It is available in a wide array of colors and finishes.

# Automatic Dustpan:

This famous tool is a must in the kitchen and bathroom. Just sweep dust and crumbs, open the dustpan with the tip of your toe, and make them disappear!





# Cyclovac central vacuums:

make your choice!







Technical Data	115	125	215
Water lift (H <sub>2</sub> O)	3033 mm	3450 mm	3450 mm
Airwatts	600 AW	650 AW	650 AW
Air flow	208.5 CMH	217.8 CMH	217.8 CMH
Decibels	54 dB	59 dB	59 dB
MAX amps	12.2 A	7.3 A	7.3 A
Voltage	240 V	240 V	240 V
Number of motors	1	1	1
Turbines per motor	2	2	2
Available Series	GS	GS	н

Features	Bag capacity	Canister capacity	Carbon dust filter <sup>1</sup>
GS Series (with bag)	16	n/a	
E Series (with filter)	n/a	22 - 27.8 I	
H Series (hybrid filtration)	20 – 22 I	17.4   - 23.3	$\checkmark$
HD Series (hybrid filtration)	22	23,3	$\checkmark$

Visit one of our many authorized dealers for a specific analysis of your needs. Find your local dealer online at cyclovac.com



The most **popular** for single-family homes



Recommended for the **retractable hose** 





6	15	725	2025	7525	
				In series	In parallel
3490	0 mm	3790 mm	4318 mm	6452 mm 3790 mr	
700	) AW	677 AW	695 AW	1354	AW
235.	І СМН	232.3 CMH	198.9 CMH	232.3 CMH	464.5 CMH
59	) dB	66 dB	72 dB	72 dB	70 dB
7.	5 A	7.3 A	8.7 A	14.6	βA
24	0 V	240 V	240 V	240	) V
	1	1	2	2	
	2	2	2	2	
E	н	н	н	HD	

Antimicrobial filter	HEPA type filter <sup>3</sup>	Automatic stop	Slow start	Warranty⁴ parts	Warranty <sup>4</sup> labor
	$\checkmark$			10 years†	5 years
$\checkmark$				10 years†	5 years
	$\checkmark$			10 years†	5 years
	$\checkmark$			15 years*	5 years

Patented. Not available on 115, 125, 21 5 and 615 models. <sup>2</sup> Except 115 and 125 models (16 l). <sup>3</sup> Except GS115 model.

<sup>4</sup> See details in store or online. \* Or up to 750 hours of use; for domestic use only. Commercial warranty: 500 hours. <sup>†</sup> Warranty for domestic use only. Commercial warranty: 90 days.

# Choose Cyclovac for:

#### The experience

of over 60 years from the largest central vacuum manufacturer in Canada and an extended network of professionals.

#### The high performance and reliability

of a central vacuum renowned worldwide for its durability and its exceptional performance, clearly superior to that of a portable vacuum.

# Incredible Warranties\* for Your Peace of Mind

Cyclovac guarantees your complete satisfaction, for one year! We also offer a lifetime warranty on our units' bodies, up to 25 years on motors and electronic components, and 5 years on our hoses and attachments.

\* See warranty details in store or online.



# Head Office

#### Canada

3, rue Marcel-Ayotte Blainville (Québec) J7C 5L7 Canada

T 450 434.2233 800 361.9553

info@cyclovac.com cyclovac.com

# **Distribution Centers**

#### Western Canada

108 - 3560, 190<sup>th</sup> Street Surrey (BC) V3Z 0P6 Canada

T 604 514.7005 800 665.2500

#### Eastern Canada

2915 Argentia Rd Mississauga (Ontario) L5N 8G6 Canada

T 289 396.9405 877 283.5373 USA

3707 Lathrop Street South Bend, IN USA 46628 info@cyclovac.com cyclovac.us

**Europe** 16, rue du Stade 44170 Treffieux, France

T 33(0)2.40.51.44.60 No vert: +33(0).800.800.393 info@cyclovac.eu cyclovac.fr

Your authorized dealer

